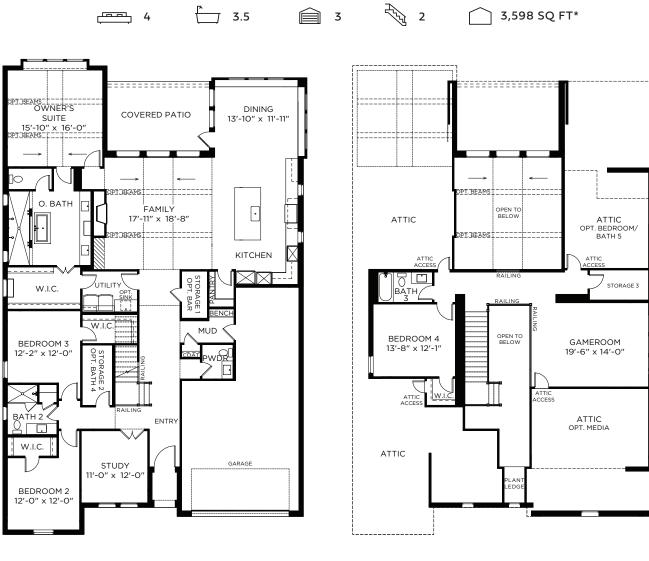
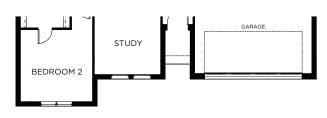
Ashland III

SOUTHGATE HOMES

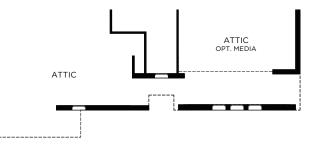


1ST FLOOR - ELEVATION A*



1ST FLOOR - ELEVATION B

2ND FLOOR - ELEVATION A*



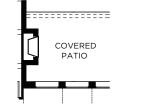
2ND FLOOR - ELEVATION B

All dimensions and square footage are approximate at Painted Tree and subject to change. Illustrations are artist's concept and not reproductions of original plans. The Southgate Homes policy of continual attention to design and construction requires that specifications, equipment and dimensions be subject to change without notice. Certain options can change room count. Please consult Community Sales Manager for details. 2023

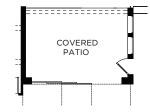


Ashland III





OPT. 42" OUTDOOR FIREPLACE



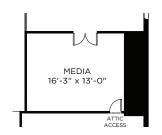
OPT. 15' SLIDER AT FAMILY



OPT. 9' SLIDER AT DINING

BAR OPT.SING OPT.FRIDGE

OPT. BAR ILO STORAGE



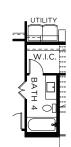
OPT. MEDIA AT SECOND FLOOR



OPT. BED 5 / BATH 5



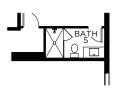
OPT. SHOWER AT BATH 3





OPT. BATH 4

OPT. SHOWER AT BATH 4



OPT. SHOWER AT BATH 5

All dimensions and square footage are approximate at Painted Tree and subject to change. Illustrations are artist's concept and not reproductions of original plans. The Southgate Homes policy of continual attention to design and construction requires that specifications, equipment and dimensions be subject to change without notice. Certain options can change room count. Please consult Community Sales Manager for details. 2023

